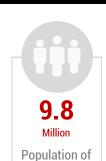
THROUGHOUT LOS ANGELES COUNTY



THE MISSION: To protect health, prevent disease, and promote the health and well-being of all persons in Los Angeles County.

SOURCE 1

WHERE WE LIVE AT A GLANCE



SOURCE 1

LA County

More Than 200

> Languages Spoken

> > SOURCE 1



Square Miles Area Served

SOURCE 1



Area Health Offices

SOURCE 1

QUICK FACTS: THE COSTS

Where do billions of \$\$\$ go each year?



\$6 billion in health care and lost productivity each year. SOURCE 5

Overweight and obesity cost LA County



Diabetes is the **5th** leading cause of death in LA County and costs almost **\$6 billion** each year to treat. SOURCE 4



Excessive alcohol consumption costs LA County 2,500 lives and \$10.8 billion each year.

SOURCE 2



cost LA County 9,000 lives and **\$4.3 billion** each year. SOURCE 1

Smoking and smoking-related diseases

Did you know...



50.9% of LA County residents report that they are in **less than** very good health. SOURCE 6

LA County US

28.9% of LA County

residents do not have health insurance; higher than the national percentage. SOURCE 8, 9

HEALTHY PEOPLE IS ROI

is improved quality of life. The LA County Department of Public Health has PREVENTION-FOCUSED ROI received a Community Transformation Grant through

The ultimate return on investment

the Affordable Care Act to support prevention and wellness strategies that aim to: Reduce death and disability due to tobacco



Reduce the rate of obesity through nutrition and physical activity interventions by 5%.

Reduce death/disability due to heart disease and stroke by 5%.

An investment of \$10 per person per year could

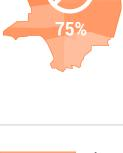
result in a ROI of \$5.60 for every \$1. SOURCE 7

residents are covered

75% of LA County

TOBACCO CONTROL

by tobacco control and prevention policies. SOURCE 1





County could result in \$62 million in annual cost savings. SOURCE 3

population sodium consumption in LA

have received a Heart Disease Risk

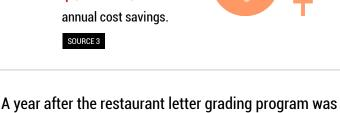
Assessment through

Since 2007, over

6,800 women

HEART HEALTH

the Women's Health Hotline. SOURCE 1








introduced, there was a 13.6% decrease in the number of people hospitalized with foodborne illness. SOURCE 1

Sources:



http://www.publichealth.lacounty.gov/docs/annualrpt2011L.pdf
http://publichealth.lacounty.gov/docs/HealthNews/2011marAlcoholRelatedHarms.pdf
http://publichealth.lacounty.gov/docs/SodiumConsumptionBrief2010.pdf
http://www.publichealth.lacounty.gov/ha/reports/LAHealthBrief_2011/Diabetes/Diabetes_2012_FinalS.pdf
http://www.choosehealthla.com/multimedia/
http://publichealth.lacounty.gov/epi/docs/SocialD_Final_Web.pdf
http://publichealth.lacounty.gov/epi/docs/SocialD_Final_Web.pdf
http://www.hhs.gov/partnerships/aca_act_and_community/prevention_slides.pdf
http://latimesblogs.latimes.com/lanow/2010/08/number-of-californians-without-health-insurance-continues-to-increase-ucla-study-finds.html

9. http://www.census.gov/hhes/www/hlthins/data/incpovhlth/2011/highlights.html

increase-ucla-study-finds.html

Created for the National Public Health Week 2013 Infographic Contest By Tiffany Nicole Tsukuda.



